

250W constant Voltage-LS Series

Features

- For luminaries of protection Class II, SELV,
 Independent
- Input Voltage 220-240VAC
- Protections: SCP/OLP/OTP
- Power Factor: ≥0.95 (Typ.)
- Efficiency: ≥93% (Typ.)
- 5 years warranty

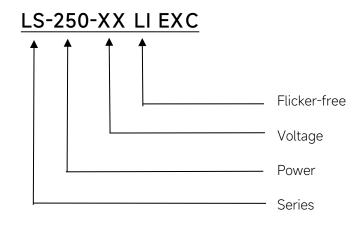
Applications

LED strips



LS-250-XX LI EXC is a 250W constant voltage LED driver that operates from 198-264Vac input with 24V or 48V output voltage. With it's compact dimensions from 318 X 45 X 30mm. It is easy to integrate in LED strips products. To ensure trouble-free operation, protection is provided against output short circuit and over Load.

♦ Model code





♦ Specification

Output	Constant Voltage	24VDC	48VDC			
	Current Range	0-10.4A	0-5.2A			
	Voltage Accuracy	±5%				
	Output HF current ripple(≥1KHz)	±5%				
	Output LF current ripple(≤120Hz)	±5%				
	SVM	≤0.4				
	Pst	≤ 1				
	Efficiency(Typ.)	>93%@Full load,230V				
	Rated input voltage	220-240VAC				
	Range of input voltage	198-264VAC				
	Frequency(Hz)	50/60 Hz				
	Displacement factor	≥0.9				
Input	Power Factor	>0.95@Full load,230V				
·	Input Current max	1.5A				
	Start-up time	< 0.5S				
	No Load Power	≤0.5W				
	THD (Typ.)	<10%@Full load,230V				
	Over Lead Dretestion	105-150%				
	Over Load Protection	YES/Auto Resume				
Protection	Short circuit Protection	YES/Auto Resume				
		Ta>60°C,@Full load				
	Over Temperature Protection	YES/Auto Resume				
capability	Surge capability (L-N)	1KV				
	Surge capability (L/N-Ground)	NA				
	Operating Temperature	-20°C~+45°C				
	Humidity	20%-90%RH				
Environment	Тс	85°C				
Environment	Storage Temperature	-20°C~+60°C				
	Life time	>50000h@Tc=85°C				
	Noise	<25dB(A)@20cm				
C(Dimension	318x45x30(LXWXH)mm				
Surface	material	PC				
Standards	Safety	GB19510. 1, GB19510. 14;IEC61347- 1, IEC61347-2- 13;EN61347- 1, EN61347-2- 13;EN62384;				
	EMC	GB/T17743, GB17625. 1;EN55015, EN61000-3-2, EN61000-3-3, EN61547;EN61000-4-5;EN61000-4-2,3,4,5,6,8,11, EN61547				
	Energy Efficiency	Erp2.0 EU 2019/2020				
	RoHS	RoHS (2011/65/EU) (EU)2015/863				





Note

1.All parameters NOT specially mentioned are measured at 240VAC input, full load and 25°C of ambient temperature.

2.Ripple & Noise are measured at 20MHz of bandwidth by using a 300mm twisted pair-wire terminated with a 0.1uF & 47 uF parallel capacitor.

3.Switch and dimmer are not recommended to connect between this product output and luminaries.

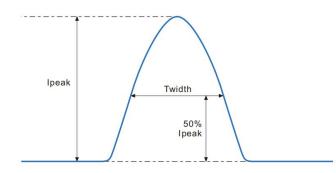
4. The efficiency testing will be affected by the instrument used and the results may also be different.

5.Only 90% of full load at 198V input.

6.All Eaglerise power supply are complied with EMI regulations. Since they are belong to component and will be installed inside system enclosure. When they are integrated into a system, the EMI characteristics of the system must be re-verified again.

◆ Inrush Current

Ipeak	Twidth	B10	B16	B20	C10	C16	C20
46.4A	680 µs	2pcs	3pcs	4pcs	4pcs	6pcs	8pcs



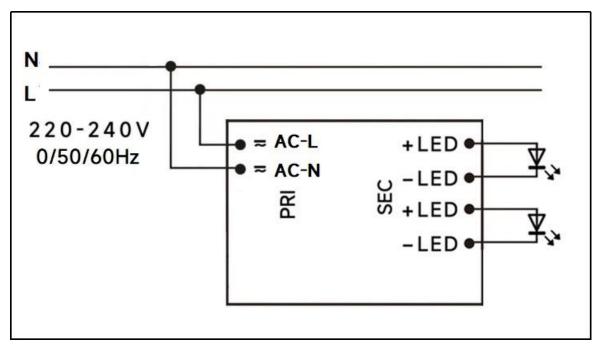
Remarks:

1. The number of drives mounted under different MCBs in the table is the maximum value. Please do not exceed this number during installation.

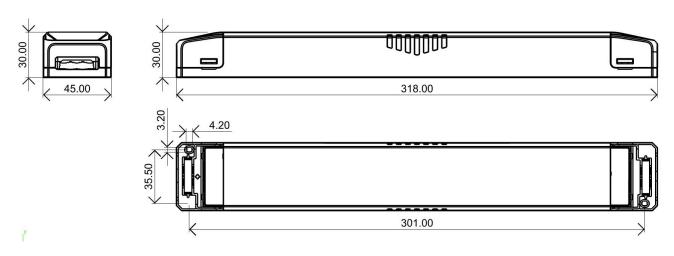
2.Different brands and models of miniature circuit breakers, the number of drives mounted will be slightly different.



♦ Wiring diagram

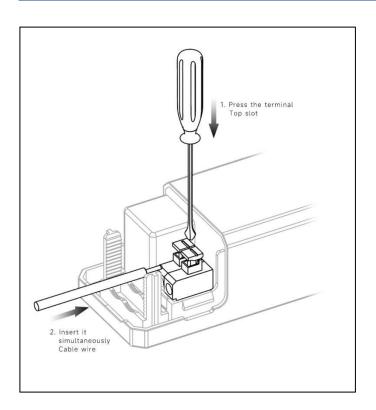


◆ 2D diagram



Terminal





Wiring & Connections

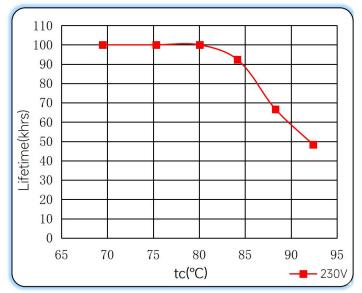
	Specification item	Value (Unit)
Input	Input wire cross-section	0.51.5 mm ²
	Input wire gauge.	1620 AWG
	Input wire strip length	79mm
Output	Output wire cross-section	0.51.5 mm ²
	Output wire gauge.	1620 AWG
	Output wire strip length	79mm

Note: Solid wire is risky to use on an angled terminal. Stranded wire is recommended for this kind of use.

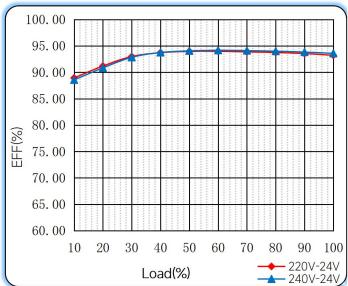


◆ Curve for LS-250-24 LI EXC

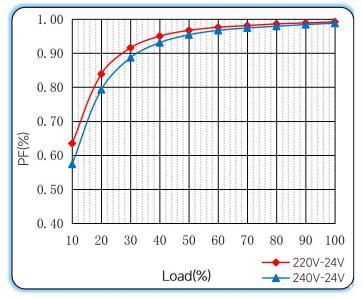
Lifetime vs. Temperature Curve



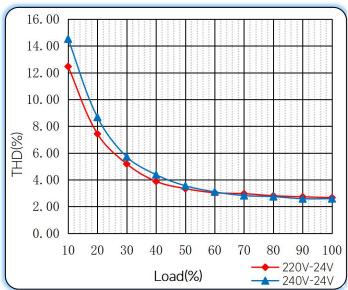
Efficiency vs. Load



Power Factor Characteristics

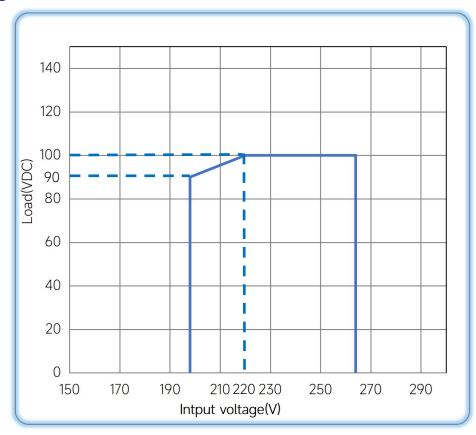


THD vs. Load



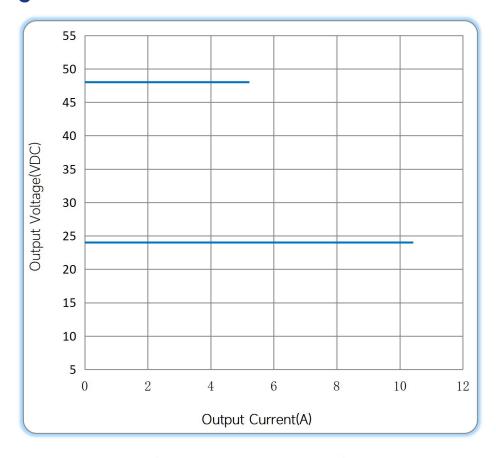


♦ Derating curve





♦ Operating window



Operating window 100%

♦ Revision Updates

ITEM	BEFORE	AFTER	VERSION	DATE
Initial			А	2024/03/02
Tc/THD	90°C/15%	85°C/10%	В	2024/11/18

Remark: The final interpretation of the contents of the specification belongs to Astralux.

E-mail: sales@astralux-driver.com Website: www.astralux-driver.com